



Given our abilities and unique skillset, we are uniquely positioned to practice our 'Active | Absolute | Unconstrained' style of money management in the Indian debt market.













Minimum 80% of the portfolio will consist of instruments, issued and guaranteed by Central/State Governments.

Scheme will take duration calls basis the underlying interest rate view and will actively manage interest rate risk.

Aims to play across the interest rate curve by investing in government securities across different maturities to generate capital gains.

quant Global Research (qGR) | outlook & strategy



OUTLOOK:

- 1. Our Predictive Analytics models are showcasing that the world liquidity indicators are bottoming out and quantitative tightening (QT) impact of maximum tightness phase has also globally peaked out. Hence, we conclude that rising interest rate cycle in US (10-year Treasury Bill) has already peaked out in October 2022; both from near-term and from medium-term perspective.
- 2. At qGR we believe that an economic trough has reached and economic activities will gather momentum in 2023. Next year will not be as bad as 2022 for the global asset classes, because the liquidity cycle is bottoming out.
- 3. Chinese People's Bank (PBoC) has started easing. It has injected the largest liquidity booster to their market since 2020 as domestic economy remains weak due to the Covid lockdowns and more policy initiatives are expected from PBoC in 2023 also.
- 4. In fact, the majority of global economies are now feeling the pain of extra tightening and hence US dollar liquidity will be further eased in CY 2023.
- 5. Overall, our indicators are endorsing that economic momentum will pickup in 2023 and by second half of the year, this should propel global asset markets to a higher level. Apart from global central banks, including Fed actions, which were in focus in entire 2022; other economic parameters such as Commodities (down 9-30% from its peak), DXY (down 11% from its peak), SPX / NDX (up 15% from its bottom) are clearly indicating that something has changed. While media narrative is still very pessimistic, qGR's data analytics are showing a different picture.
- 6. The yield on the India 10-year treasury note, traditionally a proxy for our borrowing costs, has also peaked out both from near-term and from medium-term perspective. The current high level of yield therefore offers an attractive entry point for investment in quant Gilt Fund.

STRATEGY:

- 1. We will apply our time tested and well demonstrated philosophy of 'Dynamic style of Money Management', aiming for better investment outcomes. The scheme will dynamically maintain portfolio duration in line with the interest rate outlook, i.e. high duration at peak interest rates and low duration when interest rates are relatively lower.
- 2. Aims to identify government securities across maturities, which offers an optimal blend of duration and reasonable yield.

quant gilt fund | investment process | from macro to micro



Investment Process

Global Risk Appetite Analysis and Global Liquidity Analysis to determine the flow of money across asset classes, regions and countries

Indian Risk Appetite Analysis and Domestic Liquidity Analysis to determine whether it is a "Risk On / Risk Off" Environment

Money Flow Analysis can help identify stocks at inflection points that are experiencing a shift in perception

The VLR components of our VLRT framework spring into action and help us shortlist stocks

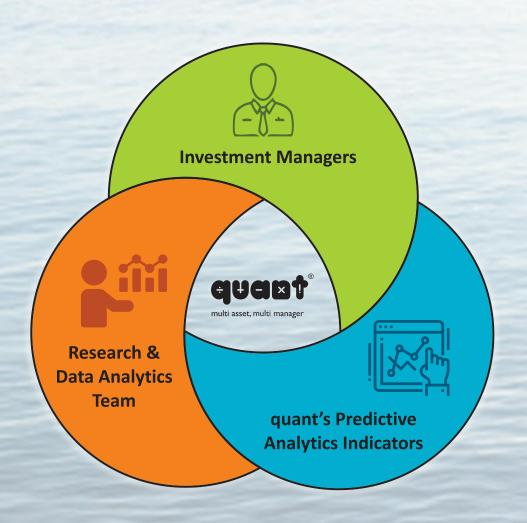
Lastly, it comes down to "Timing" – a function of all our analytical factors

quant Portfolio quant pursues global research with a focus on financial markets and the real economy which includes the real economy and leveraged economy. We place a large emphasis on the role of participants' behavior. This idea has evolved into a multi-dimensional research perspective which is now formulated in our VLRT framework.

In a dynamic world, it is not just a choice but a necessity to adopt a multi-dimensional approach

The world is becoming non-linear and parabolic and to stay relevant, money managers must think with an unconstrained mind, actively update their methods and earnestly search for absolute returns, considering all markets and asset classes

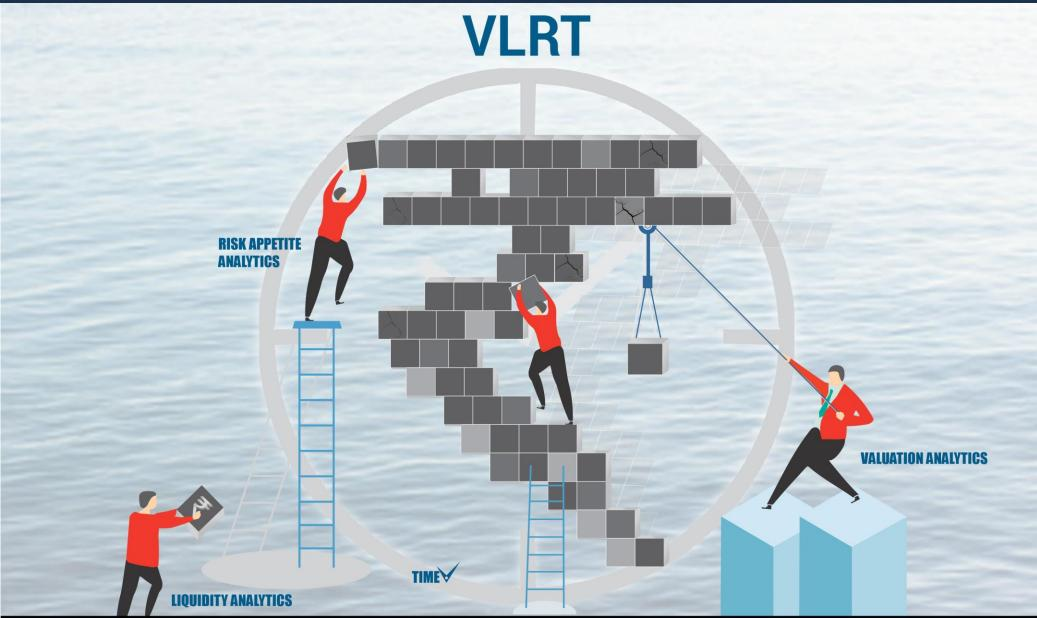




"Analysis Adds Up"

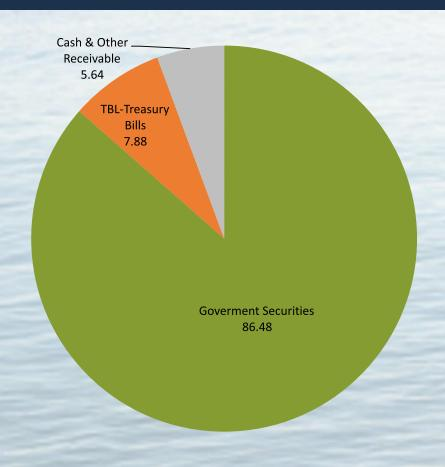
We believe safeguarding investor wealth is paramount. Apart from reducing risk by investing across asset classes, we take diversification to another dimension by ensuring every investment decision comes from a focused discussion between investment managers, research analysts and analytics team – each with diverse sets of capabilities and experiences

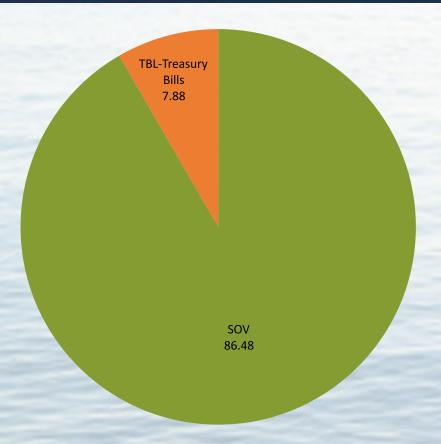




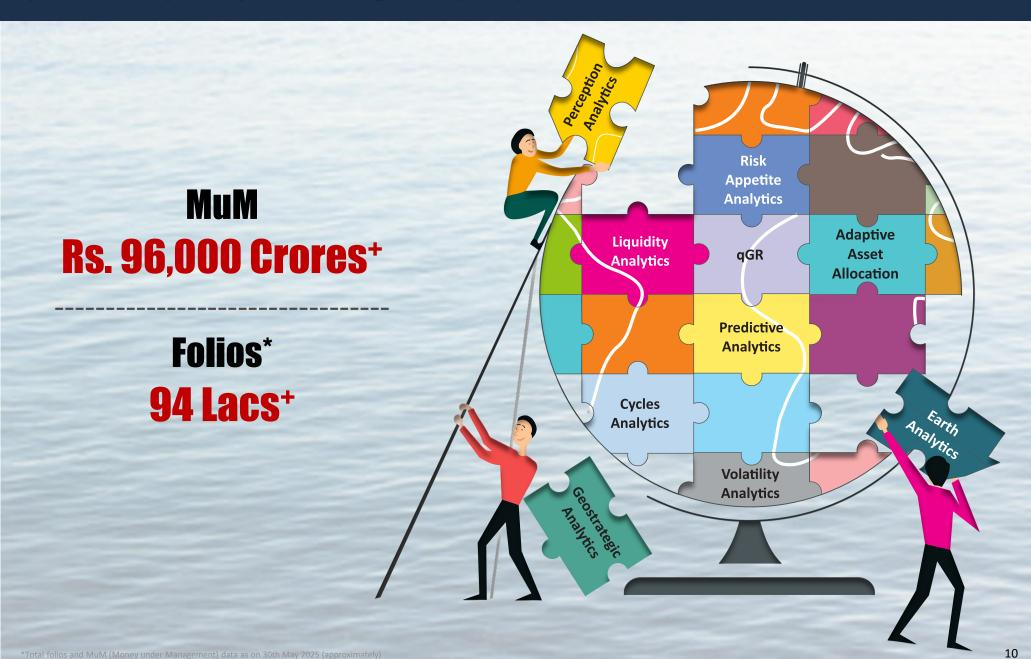
rating profile / asset allocation(%)







(Data as on 30 May 2025)



quant MF – Equity schemes

Count Stand Cap Field But Coun	E	Manage Manage and	3 Months		6 Months		1 Year		3 Years		5 Years		Since In	ception
Secretion Date: 10, 1996 Secretion Date: 10, 1996 Secretion Date: 10, 1996 Secretion Date: 11,	Funa	ivioney ivianagers	Fund	ВМ	Fund	ВМ	Fund	BM	Fund	BM	Fund	ВМ	Fund	ВМ
The specified for five of the control of the contro			17.12%	21.64%	-6.64%	-4.85%	2.25%	8.89%	28.97%	26.07%	50.27%	37.65%	18.26%	16.82%
Procedure Date Mar. 28, 2021 10 10 10 10 10 10 10			15.99%	14.89%	-3.06%	0.87%	-5.17%	9.43%	19.47%	18.38%	35.76%	25.12%	20.57%	14.60%
Company Date Ago, 17, 2001 September Ago, 1			15.89%	19.12%	-2.35%	1.24%	-5.93%	10.68%	23.77%	26.63%	35.52%	34.12%	18.21%	19.09%
Composition Date: Age; 17, 2021 Assays Seature, 'val Execution Seature, 'v			13.19%	9.26%	1.94%	3.18%	8.20%	7.95%	23.22%	10.72%	34.42%	13.33%	15.73%	N.A.
Comprision Date: Age, 22, 2001 April national formation and supersystems 14,47% 10,00% 5-3,15% 10,00% 10,	•		14.61%	9.35%	1.81%	4.07%	2.08%	11.23%	16.42%	13.19%	28.67%	16.88%	17.09%	N.A.
Conception Date: Jan. 02, 2007	· ·		14.74%	16.60%	-5.15%	0.05%	-5.48%	9.76%	17.71%	21.21%	32.17%	29.18%	19.60%	16.04%
(Inception Date: Jan. D8, 2007) quant functional base: See D8, 2007) quant functional base: See D8, 2007) quant functional base: See D8, 2008) quant functional base: See D8, 2008 quant functional function	·	Sanjeev Sharma, Harshvardhan Bharatia	1.76%	1.74%	3.61%	3.48%	7.29%	7.15%	6.89%	6.93%	5.90%	5.56%	7.24%	6.77%
(Inception Date: Sep. 20, 2007)			14.64%	16.03%	-2.34%	1.55%	-3.44%	10.10%	22.29%	21.29%	27.77%	28.25%	19.01%	16.56%
Company Comp	•		16.15%	17.05%	-5.41%	2.94%	-7.62%	4.88%	23.91%	23.68%	43.00%	27.26%	17.94%	11.97%
Inception Date: Oct. 17, 2008 Aquatox incomplants (seemer tasis, Caspes obtains 1, 10,07% 14,89% -1,01% 0,87% -2,19% 22,44% 16,38% 34,87% 22,14% 17,26% 19,36% 14,00%			12.48%	14.89%	-2.47%	0.87%	-0.33%	9.43%	19.19%	18.38%	26.52%	25.12%	17.53%	14.60%
Quant Value Fund 17.2 17.4 17	·		15.06%	14.89%	-1.61%	0.87%	-2.63%	9.43%	22.44%	18.38%	34.87%	25.12%	19.36%	14.60%
Inception Date: May, 03, 2021 Quant Value Fund (Inception Date: No. 30, 2021 Quant Light Fund (Inception Date: No. 30, 2021 Quant Light Fund (Inception Date: No. 30, 2022 Quant Upraining Asset Allocation Fund (Inception Date: No. 30, 2022 Quant Light Fund (Inception Date: No. 30, 2023 Quant Light Fund (Inception Date: No. 20, 2023 Quant Light Fund (Inception Dat			17.12%	12.75%	-3.17%	1.80%	3.66%	11.02%	22.01%	15.23%	N.A.	N.A.	31.98%	18.03%
(Inception Date: Nov. 30, 2021) quant Large Cap Fund (Inception Date: Nov. 30, 2021) quant Overright Fund (Inception Date: Dec. 04, 2022) quant Dynamic Asset Allocation Fund (Inception Date: As			14.88%	14.10%	-1.38%	1.66%	-3.71%	9.68%	27.12%	17.46%	N.A.	N.A.	23.85%	16.65%
(Inception Date: Aug. 11, 2022) quant Overnight Fund (Inception Date: Dec. 04, 2022) quant Griff Fund (Inception Date: Dec. 04, 2022) quant Griff Fund (Inception Date: Dec. 12, 2022) quant Griff Fund (Inception Date: Dec. 12, 2022) quant Business Cycle Fund (Inception Date: Dec. 12, 2023) quant Business Cycle Fund (Inception Date: Dec. 12, 2023) quant Briff Fund (Inception Date: Dec. 12, 2023) quant Briff Fund (Inception Date: Dec. 10, 2023) quant Healthcare Fund (Inception Date: Jun. 20, 2023) quant Healthcare Fund (Inception Date: Jun. 17, 2023) quant Healthcare Fund (Inception Date: Jun. 17, 2023) quant Healthcare Fund (Inception Date: Jun. 17, 2023) quant Teck Fund (Inception Date: Sung. 14, 2023) quant Teck Fund (Inception Date: Sung. 14, 2023) quant Teck Fund (Inception Date: Sung. 12, 2023) quant Teck Fund (Incep	•		14.78%	14.89%	-5.34%	0.87%	-2.19%	9.43%	27.24%	18.38%	N.A.	N.A.	22.56%	14.61%
(Inception Date: Dec. 04, 2022) quant Gilt Fund (Inception Date: Dec. 21, 2022) quant Dynamic Asset Allocation Fund (Inception Date: Dec. 21, 2023) quant Business Cycle Fund (Inception Date: Apr. 12, 2023) quant Business Cycle Fund (Inception Date: Apr. 12, 2023) quant Business Cycle Fund (Inception Date: Apr. 12, 2023) quant Business Cycle Fund (Inception Date: Apr. 12, 2023) quant Business Cycle Fund (Inception Date: May 30, 2023) quant Business Cycle Fund (Inception Date: May 30, 2023) quant Healthcare Fund (Inception Date: Inc. 12, 2023) quant Teck Fund (Inception Date: Sup. 2, 2023) quant Teck Fund (Inception Date: Sup. 2, 2023) quant Teck Fund (Inception Date: Sup. 2, 2023) quant Teck Fund (Inception Date: Sup. 0, 2023) quant Teck Fund (Inception Date: Sup. 0, 2023) quant Momentum Fund (Inception Date: Sup. 0, 20, 2023) quant Commodities Fund (Inception Date: Sup. 0, 20, 2023) quant Commodities Fund (Inception Date: Sup. 0, 20, 2023) quant Commodities Fund (Inception Date: Sup. 0, 20, 2023) quant Commodities Fund (Inception Date: Sup. 0, 20, 2023) quant Commodities Fund (Inception Date: Sup. 2, 2023) quant Commodities Fund (Inception Date: Jan. 24, 20)	(Inception Date: Aug. 11, 2022)	Sandeep Tandon, Ankit Pande, Lokesh Garg, Varun Pattani, Ayusha Kumbhat, Yug Tibrewal, Sameer Kate, Sanjeev Sharma	12.99%	12.98%	-2.56%	1.60%	0.28%	9.20%	N.A.	N.A.	N.A.	N.A.	16.14%	14.28%
quant Equal (Inception Date: Apr. 12, 2022) quant Date: Un. 20, 2023) quant Ballshares Fund (Inception Date: Apr. 12, 2023) quant Business Cycle Fund (Inception Date: May. 30, 2023) quant BFSI Fund (Inception Date: Un. 20, 2023) quant BFSI Fund (Inception Date: Sep. 05, 2023) quant Consumption Fund (Inception Date: Sep. 05, 2023) quant C		Sanjeev Sharma, Harshvardhan Bharatia	1.46%	1.49%	3.11%	3.12%	6.55%	6.52%	N.A.	N.A.	N.A.	N.A.	6.88%	6.66%
(Inception Date: Apr. 12, 2023) quant Business Cycle Fund (Inception Date: May, 30, 2023) quant BFSI Fund (Inception Date: Jun. 20, 2023) quant Healthcare Fund (Inception Date: Jun. 20, 2023) quant Healthcare Fund (Inception Date: Jun. 2023) quant Manufacturing Fund (Inception Date: Jun. 2023) quant Manufacturing Fund (Inception Date: Jun. 2023) quant Teck Fund (Inception Date: Jun. 2023) quant Teck Fund (Inception Date: May, 2023) quant Teck Fund (Inception Date: Sep. 05, 2023) quant Manufacturing Fund (Inception Date: Sug. 14, 2023) quant Momentum Fund (Inception Date: Sep. 05, 2023) quant Momentum Fund (Inception Date: No. 20, 2023) quant Commodities Fund (Inception Date: Row. 20, 2024) quant FSU Fund Sandeep Tandon, Ani	quant Gilt Fund	Sanjeev Sharma, Harshvardhan Bharatia	3.95%	5.05%	5.52%	6.57%	10.01%	12.01%	N.A.	N.A.	N.A.	N.A.	8.55%	9.74%
Sandeep Tandon, Ankit Pande, Lokesh Garg, Varun Pattani, Ayusha Kumbhat, Yug Tibrewal, Sameer Kate, Sanjeev Sharma (Inception Date: Jul. 17, 2023) Sandeep Tandon, Ankit Pande, Varun Pattani, Ayusha Kumbhat, Yug Tibrewal, Sameer Kate, Sanjeev Sharma (Inception Date: Jul. 17, 2023) Sandeep Tandon, Ankit Pande, Varun Pattani, Ayusha Kumbhat, Yug Tibrewal, Sameer Kate, Sanjeev Sharma (Inception Date: Jul. 17, 2023) Sandeep Tandon, Ankit Pande, Lokesh Garg, Varun Pattani, Ayusha Kumbhat, Yug Tibrewal, Sameer Kate, Sanjeev Sharma (Inception Date: Jul. 17, 2023) Sandeep Tandon, Ankit Pande, Lokesh Garg, Varun Pattani, Ayusha Kumbhat, Yug Tibrewal, Sameer Kate, Sanjeev Sharma (Inception Date: Sep. 05, 2023) Sandeep Tandon, Ankit Pande, Lokesh Garg, Varun Pattani, Ayusha Kumbhat, Yug Tibrewal, Sameer Kate, Sanjeev Sharma (Inception Date: Sep. 05, 2023) Sandeep Tandon, Ankit Pande, Varun Pattani, Ayusha Kumbhat, Yug Tibrewal, Sameer Kate, Sanjeev Sharma (Inception Date: Sep. 05, 2023) Sandeep Tandon, Ankit Pande, Varun Pattani, Ayusha Kumbhat, Yug Tibrewal, Sameer Kate, Sanjeev Sharma (Inception Date: Sep. 05, 2023) Sandeep Tandon, Ankit Pande, Varun Pattani, Ayusha Kumbhat, Yug Tibrewal, Sameer Kate, Sanjeev Sharma (Inception Date: Sep. 05, 2023) Sandeep Tandon, Ankit Pande, Varun Pattani, Ayusha Kumbhat, Yug Tibrewal, Sameer Kate, Sanjeev Sharma (Inception Date: Sep. 05, 2023) Sandeep Tandon, Ankit Pande, Varun Pattani, Ayusha Kumbhat, Yug Tibrewal, Sameer Kate, Sanjeev Sharma (Inception Date: Sep. 05, 2023) Sandeep Tandon, Ankit Pande, Varun Pattani, Ayusha Kumbhat, Yug Tibrewal, Sameer Kate, Sanjeev Sharma (Inception Date: Sep. 05, 2023) Sandeep Tandon, Ankit Pande, Varun Pattani, Ayusha Kumbhat, Yug Tibrewal, Sameer Kate, Sanjeev Sharma (Inception Date: Sep. 05, 2023) Sandeep Tandon, Ankit Pande, Varun Pattani, Ayusha Kumbhat, Yug Tibrewal, Sameer Kate, Sanjeev Sharma (Inception Date: Sandeep Tandon, Ankit Pande, Varun Pattani, Ayusha Kumbhat, Yug Tibrewal, Sameer Kate, Sanjeev Sharma (In			15.59%	8.17%	2.49%	4.50%	4.97%	11.10%	N.A.	N.A.	N.A.	N.A.	28.52%	13.63%
Comparison Date: Jun. 20, 2023 Yug Tibrewal, Sameer Kate, Sanjeev Sharma 18.92% 15.30% 6.57% 10.64% 3.29% 23.45% N.A. N.A	quant Business Cycle Fund		16.45%	14.89%	-7.05%	0.87%	1.25%	9.43%	N.A.	N.A.	N.A.	N.A.	28.69%	21.27%
(Inception Date: Jul. 17, 2023) quant Manufacturing Fund (Inception Date: Aug. 14, 2023) quant Commodities Fund (Inception Date: Nov. 20, 2023) quant Commodities Fund (Inception Date: Nov. 20, 2023) quant Commodities Fund (Inception Date: Dec. 27, 2023) quant Consumption Fund (Inception Date: Aug. 12, 24) quant Consumption Fund (Inception Date: Aug. 12, 24) quant Consumption Fund (Inception Date: Aug. 12, 24) quant PSU Fund Sandeep Tandon, Ankit Pande, Varun Pattani, Ayusha Kumbhat, Vag Tibrewal, Sameer Kate, Sanjeev Sharma 17.30% 9.50% -4.55% -1.48% 13.06% 17.18% N.A. N.A. N.A. N.A. N.A. N.A. N.A. N.A		Sandeep Tandon, Ankit Pande, Varun Pattani, Ayusha Kumbhat, Yug Tibrewal, Sameer Kate, Sanjeev Sharma	18.92%	15.30%	6.57%	10.64%	3.29%	23.45%	N.A.	N.A.	N.A.	N.A.	31.26%	18.00%
Common C	•		17.30%	9.50%	-4.55%	-1.48%	13.06%	17.18%	N.A.	N.A.	N.A.	N.A.	28.12%	26.00%
(Inception Date: Sep. 05, 2023) quant Momentum Fund (Inception Date: Nov. 20, 2023) quant Commodities Fund (Inception Date: Jan. 24, '24) quant Consumption Fund (Inception Date: Jan. 24, '24) quant PSU Fund (Inception Date: Jan. 24, '24) quant PSU Fund (Inception Date: Jan. 24, '24) quant PSU Fund (Inception Date: Jan. 24, '24) quant PSU Fund (Inception Date: Jan. 24, '24) yug Tibrewal, Sameer Kate, Sanjeev Sharma 15.97% 15.98% 15.97% 15.98% 10.58% -12.51% 8.54% 16.60% N.A. N.A			15.31%	16.85%	-6.84%	0.62%	-2.87%	3.99%	N.A.	N.A.	N.A.	N.A.	26.02%	24.89%
(Inception Date: Nov. 20, 2023) quant Commodities Fund (Inception Date: Dec. 27, 2023) quant Consumption Fund (Inception Date: Jan. 24, '24) quant Consumption Fund (Inception Date: Jan. 24, '24) quant PSU Fund Sandeep Tandon, Ankit Pande, Varun Pattani, Ayusha Kumbhat, Yug Tibrewal, Sameer Kate, Sanjeev Sharma 15.33% 14.89% -0.74% 0.87% 0.87% 0.97% 7.70% -1.84% N.A. N.	•		15.97%	0.58%	-6.56%	-12.51%	8.54%	16.60%	N.A.	N.A.	N.A.	N.A.	15.68%	10.50%
(Inception Date: Dec. 27, 2023) quant Consumption Fund (Inception Date: Jan. 24, '24) quant PSU Fund Sandeep Tandon, Ankit Pande, Varun Pattani, Ayusha Kumbhat, Yug Tibrewal, Sameer Kate, Sanjeev Sharma 14.4/% 13.01% -6.19% 0.97% 7.70% -1.84% N.A.			15.33%	14.89%	-0.74%	0.87%	0.38%	9.43%	N.A.	N.A.	N.A.	N.A.	28.53%	19.64%
(Inception Date: Jan. 24, '24) Yug Tibrewal, Sameer Kate, Sanjeev Sharma 12.84% 12.30% -5.41% -0.15% 0.78% 9.62% N.A. N.A. N.A. N.A. N.A. N.A. N.A. 14.74% quant PSU Fund Sandeep Tandon, Ankit Pande, Varun Pattani, Ayusha Kumbhat, 17.74% 22.55% -3.28% -1.52% -6.94% -3.58% N.A. N.A. N.A. N.A. N.A. N.A. N.A. N.A	·		14.47%	13.01%	-6.19%	0.97%	7.70%	-1.84%	N.A.	N.A.	N.A.	N.A.	22.16%	9.40%
· · · · · · · · · · · · · · · · · · ·			12.84%	12.30%	-5.41%	-0.15%	0.78%	9.62%	N.A.	N.A.	N.A.	N.A.	3.83%	14.74%
(mechanic outc. 160, 20, 27)			17.74%	22.55%	-3.28%	-1.52%	-6.94%	-3.58%	N.A.	N.A.	N.A.	N.A.	4.55%	5.13%

Note: Data as on 30 May 2025.All returns are for direct plan. The calculation of returns since inception uses 07-01-2013 as the starting date for quant Small Cap Fund, quant ELSS Tax Saver Fund, quant Mid Cap Fund, quant Multi Asset Fund, quant Active Fund, quant Liquid Fund, quant Focused Fund, quant Flexi Cap Fund

quant MF – Debt schemes

Fund Fund		7 Days		15 Days		1 Month		3 Month		6 Months		1 Year		3 Years		5 Years		Since Inception	
runu	Manager	Fund	вм	Fund	вм	Fund	вм	Fund	вм	Fund	вм	Fund	вм	Fund	вм	Fund	вм	Fund	вм
quant Liquid Fund (Inception Date: Oct. 03, 2005)	Sanjeev Sharma & Harshvardha n Bharatia	6.36%	6.15%	6.63%	6.59%	6.47%	6.34%	7.03%	5.22%	7.22%	6.96%	7.29%	7.15%	6.89%	6.93%	5.90%	5.56%	7.24%	6.77%
quant Overnight Fund (Inception Date: Dec. 04, 2022)	Sanjeev Sharma & Harshvardha n Bharatia	5.60%	5.74%	5.50%	5.65%	5.53%	5.68%	5.83%	4.48%	6.21%	6.24%	6.55%	6.52%	N.A.	N.A.	N.A.	N.A.	6.88%	6.66%
quant Gilt Fund (Inception Date: Dec. 21, 2022)	Sanjeev Sharma & Harshvardha n Bharatia	-4.17%	-3.80%	8.36%	6.11%	8.19%	9.55%	15.79%	15.16%	11.04%	13.15%	10.01%	12.01%	N.A.	N.A.	N.A.	N.A.	8.55%	9.74%

Note: Data as on 30 May 2025. The above performance data uses absolute returns for period less than 1 year and annualized returns for period more than 1 year for Direct (G) plans. However, different expense structure. Past performance may not be indicative of future performance.

scheme details



Investment Objective	To generate returns through investments in sovereign securities issued by the Central Government and/or State Government. However, there can be no assurance that the investment objective of the Scheme will be realized.
Benchmark Index	CRISIL Dynamic Gilt Index
Investment Category	An open ended debt scheme investing in government securities across maturity
Plans Available	quant Gilt Fund – Growth Option – Direct & Regular quant Gilt Fund – Income Distribution cum Capital Withdrawal Option (Payout & Re-investment facility)– Direct & Regular
Entry Load	Nil
Exit Load	Nil
Fund Managers	Sanjeev Sharma, Harshvardhan Bharatia
Minimum Application	Purchase: Rs.5,000/- plus in multiple of Re.1 thereafter
Additional Investment	Additional Purchase: Rs. 1,000/- and in multiples of Rs. 1/- thereafter Repurchase: Rs. 1,000/-
Systematic Investment Plan (SIP)	Rs. 1000/- and multiple of Re. 1/-
Bank Details	Account Name: QUANT GILT FUND Account Number: 57500001121642 IFSC Code: HDFC0000060, Branch: HDFC, Fort, Mumbai 400001

riskometer, links & disclaimer

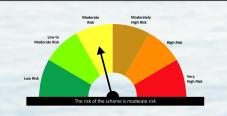


This product is suitable for investors who are seeking*:

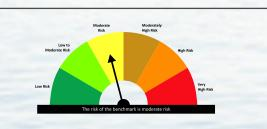
To generate income through investing in government securities across maturity

*Investors should consult their financial advisors if in doubt about whether the product is suitable for them.

Scheme Riskometer



Benchmark Riskometer



LINKS



Scheme Information Document
Click here



Scheme One Pager
Click here



quant Mutual Fund Website

<u>Click here</u>

ALSO AVAILABLE ON









Disclaimer: All figures and data given in the document are dated unless stated otherwise. In the preparation of the material contained in this document, the AMC has used information that is publicly available, including information developed in-house. Some of the material used in the document may have been obtained from members/persons other than the AMC and/or its affiliates and which may have been made available to the AMC and/or to its affiliates. Information gathered and material used in this document is believed to be from reliable sources. The AMC however does not warrant the accuracy, reasonableness and / or completeness of any information. We have included statements / opinions / recommendations in this document, which contain words, or phrases such as "will", "expect", "should", "believe" and similar expressions or variations of such expressions, that are "forward looking statements". Actual results may differ materially from those suggested by the forward looking statements due to risk or uncertainties associated with our expectations with respect to, but not limited to, exposure to market risks, general economic and political conditions in India and other countries globally, which have an impact on our services and / or investments, the monetary and interest policies of India, inflation, unanticipated turbulence in interest rates, foreign exchange rates, equity prices or other rates or prices etc. The AMC (including its affiliates), the Mutual Fund, the trust and any of its officers, directors, personnel and employees, shall not liable for any loss, damage of any nature, including but not limited to direct, indirect, punitive, special, exemplary, consequential, as also any loss of profit in any way arising from the use of this material in any manner. The recipient alone shall be fully responsible/are liable for any decision taken on this material. Investors are advised to consult their own legal, tax and financial advisors to determine possible tax, legal and other financial implication or consequenc



quant money managers limited